Meet the teacher Year 1

Autumn 2023





Introduction

Class TeacherMrs Salik

Support Staff
 Mrs Brown (HLTA) and Miss West

Aims

Our aim is to ensure that the children experience a smooth transition from the Early Years

Foundation Stage to Key Stage One.

- The Year 1 curriculum extends the experiences that children have had in Reception. During the first half term, children will learn through structured, play based activities which builds upon their Early Years experience.
- We believe in providing children with a broad and well balanced curriculum through a range of individual, small group and large group activities.
- Learning through play will continue to be an important part of the school day, so that, as the year progresses, the children will remain motivated, enthused and eager learners.

Key dates

- PE days: Wednesdays (with PE coach) and Fridays
- Homework days: Fridays to be returned the following Wednesday
- Changing reading/library book days: Fridays.
- Please sign your child's reading record once a week.
- Music lessons. Singing assemblies plus an additional 45 minute lesson Tuesdays delivered by Specialist music teachers.
- Google Classroom Coffee Morning: 27th September at 9-10am
- Parent consultation day: 12th October 13.30-6.30pm

The **ZONES** of Regulation®

































BLUE ZONE

Sad Sick Tired Bored Moving Slowly

GREEN ZONE

Happy
Calm
Feeling Okay
Focused
Ready to Learn

YELLOW ZONE

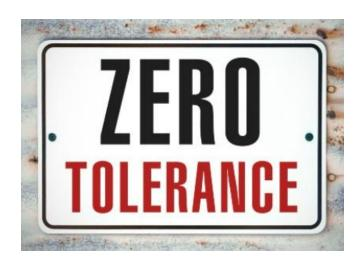
Frustrated
Worried
Silly/Wiggly
Excited
Loss of Some Control

RED ZONE

Mad/Angry
Terrified
Yelling/Hitting
Elated
Out of Control


Enfield
Heights





We have a two-strike rule

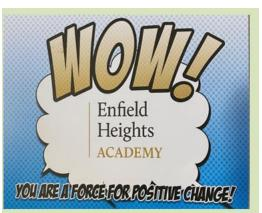












Behaviour

Marble reward system

Children get a marble at the end of the day for displaying positive learning behaviours. When there are 25 marbles in the jar, children get a reward of their choice (decided by rolling a dice)

HT and SLT can give extra marbles for displaying school values.

• School values, respect, kindness, resilience, bravery.

CLEAR VERBAL WARNINGS (LEVEL 1 BEHAVIOUR)	RESTORITIVE TIME/REFLECTION SHEET (LEVEL 2 BEHAVIOUR)	ESCALATION TO SLT (LEVEL 3 BEHAVIOUR)
 Teasing/name-calling Pushing in line Talking when adult is talking Staying in playground after the break/lunchtime is over Interrupting or calling out Attention-seeking/clowning around Distracting others Avoiding work/wasting time Careless with school equipment Running inside/rolling around Arguing with other pupils Spoiling other pupils' games Play fighting 	 Persistent Level_1 behaviour Continuing to distract other children's learning Refusing to follow instructions Rudeness to adults Spitting on the floor Lying Deliberate defiance/disobedience Biting, hitting, kicking Scribbling on desk or on others' work Frequent disruption of lessons Graffiti/vandalism to property Swearing 	 Persistent Level 2 behaviour Any form of abuse, discrimination or prejudice because of gender, race, disability, religion or belief. Bullying Leaving the classroom without permission Any unsafe behaviour online Possession of harmful items Persistent disruption of lessons Putting themselves or others at risk of harm Stealing Spitting at others Fighting Verbal/physical abuse to adults Using swear words in a violent or intimidating way Vandalism – deliberate damage to school property Dangerous defiance – refusal to follow instructions Unwanted physical touch Causing bodily harm Possistent hiting, hitting, kicking

Behaviour

'Speak out'



Step 1

If someone makes you unhappy at school through their behaviour or what they say to

you, say "Stop it, I don't like that." Speak Out

Step 2

If the behaviour continues, try again and say "Stop it, I don't like that." Speak Out

Step 3

If the behaviour which is making you feel unhappy still continues, find an adult and tell them. Speak Out

Please practise at home with your child.

Consequences step by Step:

- First verbal warning
- **Second** warning = CT will write your name on board. Time out in classroom if needed (5min)
- **Third** warning = Restorative conversation with class teacher.
- Fourth warning = 15min time out in a partner classroom. Reflection sheet completed. Parents informed
- **Fifth** warning = If a child continues to exhibit the same behaviours sent to Mr Currie, Mr Venn or Mrs Powrie. Consequences are based upon an individual child's needs. Parents informed.
- If a child receives three reflection sheets from their class teacher during one half term, they are sent to Mr Currie, Mr Venn or Mrs Powrie where they will have a behaviour reflection conversation. Parents informed.

Attendance

- At a minimum we expect children to be in school for 95% of the time. This can still equate to 8 days of learning missed.
- If your child's attendance drops down to below 90%, this means almost 4 weeks of lost learning!
- Attendance is tracked weekly and celebrated in our assembly on Wednesdays.
- Parents/carers will be contacted and invited for a meeting with attendance lead (Mr Venn) if your child's attendance is declining to explore why.

Punctuality

- Every minute counts!
- If a child is late every day, their learning as well as the other children in the classroom is disrupted. Below is a graph how being late to school every day adds up to lost learning time.



(Over one academic year)

Uniform expectations

- Dark grey tailored trousers, skirt or pinafore
- Dark grey tailored knee length shorts in the summer (optional)
- Red and white checked dress in the summer (optional)
- White shirt (not polo shirt)
- Grey sweatshirt with the academy logo
- Grey cardigans with the academy logo (optional)/could be plain grey
- Socks and tights need to be plain black, grey or white
- EHA tie
- Please label every item of uniform with your child's name and class

Children should always be smart:
School jumper (worn or held, not tied around the waist)
White shirt (not polo)— always tucked in

Footwear:

- Plain black school shoes
- Plain black flat boots (winter)
- Black shoes should be flat. They should not have any flashing lights as they as distracting for all children. Children that are not in the correct footwear will be asked to change into plimsolls for the rest of the school day.

Please speak to us if you require help with uniform. Enfield

Heights

PE kits

- White T-shirt (given to each child)
- Black Enfield Height PE sweatshirt
- Plain black shorts or black jogging bottoms
- Black plimsolls (indoor) Black trainers (outdoor)
- Children to come in wearing PE on PE days.


Other uniform requirements

- All headwear must be plain black, burgundy or white in colour
- Plain gold or silver stud earrings are permitted but never on PE days.
 Watches are allowed; they need to have plain straps, preferably in black. Expensive jewellery is discouraged
- All children requite an academy book bag bearing the school logo, which can be obtained from our main uniform provider
- Our main uniform provider for Enfield Heights Academy is Smiths Schoolwear on Lancaster Road – available to purchase online and be delivered either to your home or to school

English

The weather monster

- Letter formation
- Correct posture and holding a pencil correctly.
- Finger spaces
- Capital letters and full stops
- Simple sentence structure



Home Reading

Children to bring home **two books**: a banded book and a book for pleasure.

Banded books -matched to their attainment reading level. They will work through a series of banded books and work their way through the year groups banded colours. Throughout the year, the child will be monitored and assessed as to when they can move up to the next level by the class teacher.

Reading for pleasure – This is a book they have chosen to read for their enjoyment. This could range from a comic, magazine, fiction etc.



Year 3

Year 384

Year 4

Year 485

Year 5

Year 6

Year 6

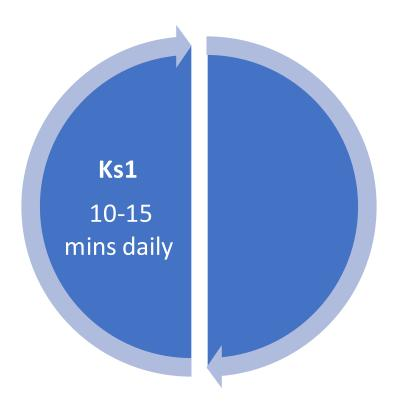
Year 6

Your role

Recording in reading record books



Frequency of reading expectations

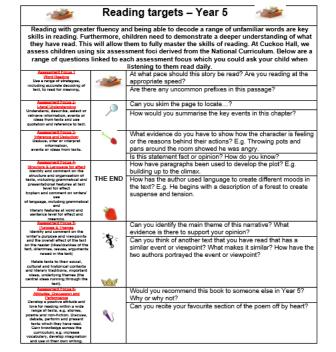


• **KS1** – adults need to sign that they have read daily and can write a comment 2/3times a week.

Prompt for your questioning


• Each reading record will have your child's colour band on the **left-hand side of the yellow reading record.** It will also display all the varying reading skills they are assessed on the left inside cover of the

reading record book.



RWI Phonics

- Practise Set 1 and set 2 sounds everyday.
- Blending sounds to read words.
- Phonics screening check: Week commencing 10th June.
- Children tested on their ability to segment, blend and read 40 words: 20 Alien words and 20 real words.

















Times table information

Year	Multiplication	Autumn	Autumn	Spring	Spring	Summer 1	Summer 2
group	expectations	1	2	1	2		
Reception	Children should be able to count confidently, develop a deep understanding of the numbers to 10, the relationships between them and the patterns within those numbers.						
Year 1	Count in 2, 5, 10	Experience of counting in 2, 5, 10's			Intro 2×	Intro 5x	Intro 10×
Year 2	Count in steps of 2, 3, and 5 from 0, and in 10s from any number, forwards and backwards.	1x 2x	2x 5x Related word problems	10x Intro 3x Related word / reasoning problems	3x Related word/ reasoning problems	Recap all Related word/reasoning problems	Recap all Related word/reasoning problems
Year 3	Count from 0 in multiples of 4, 8, 50 and 100	2x 4x	4× 8×	3x	4× 8×	3x 6x	6× 12×
Year 4	Count in multiples of 6, 7, 9, 25 and 1,000	6x 12x	7x	9× 11×	4× 8×	7x 9x	12×
Year 5	To multiply and divide fluently	Recap 6x 12x	Squared Cubed	Recap 7× 9×	Recap 4× 8×	Recap 3× 6×	Squared Cubed
Year 6	To multiply and divide fluently	Recap 7x 9x & division facts	Recap 3x 6x Cubed & division facts	Recap 2x 4x 8x Squared & division facts	Recap 12x Squared & Cubed & division facts	Gap analysis	See year 7 expectations

Times tables

- Practise times tables at home by old fashioned chanting
- Ask your child times tables questions out of order such as 1 x 2, then 2 X 5
- Use Apps and games to help build up speed
- https://www.timestables.co.uk/speed-test/
- https://mathsframe.co.uk/
- http://www.timestables.me.uk/
- Times Tables Rock Stars

Curriculum

Medium Term Planning	Learning Jour	ney Map Term	: Autumn 1 Weeks: 7						
Mapping curriculum content-knowledge and skills; creating cross curricular links; generating learning opportunities; composing the bigger picture									
Teaching and Learning Principles and Curriculum Driver									
Equality of Opportunity	Enquiry Based Learning	Inspire awe and wonder	Force for Positive Change						
Raising pupil aspiration through inspiration,	Creative thinkers; Real life challenge	Use stimuli to motivate and inspire- visits, visitors,							
eployment and fulfilment; Access to academic	Risk taking; Resourcefulness; Enterprise;	artefacts, books, videos, plays, role play etc.							
excellence; Opportunity to enhance and develop	collaboration; Independent; Fostering and applying								
skills/talent; Developing dedication and resilience	thinking skills								
-Access to role play area with a variety of tools	- Exploring how the weather changes and how	 Exploring tools to measure the weather with. 	-Turning off the lights to save electric & the						
to measure the weather.	we record the weather.	 Watching extreme weather videos. 	polar.						
- Children will dress for a weather type and	 Using differences sources to gather factual. 	- Creating a weather station in class.	- Reusing bottles to make a purposeful						
experience different seasons.	information.	- Spending time in nature	product.						
	-Create a windsock and a rain gauge.	1							

YEAR 1

Title: What's The Weather?

Big Bang

Sensory experience of weather and seasons.

Special Events

- Season experience
- Weather experience

Celebration - Autumn walk

Computing

- Debugging and problem solving.
- Using algorithms to create a movement.

PSHE & P4C

- Relationships
- Friendships
- Challenges

Key Curriculum Areas:

Science, Geography & Art

Learning Journey - Science

- To observe changes across the four seasons in the context of weather.
- To ask simple questions about the weather.
- To observe and describe the weather in autumn.
- To observe and record the weather in autumn.
- To observe how the day length varies.

Learning Journey - Geography

- To locate the UK and the four countries.
- To identify seasonal weather patterns.
- To compare the weather in the four seasons.
- To investigate hot and cold areas of the
- world.
- To record and identify weather and climate patterns.

Maths

Place value

- Count forwards to 20 from any given number.
- Finding 1 more or numbers up to 20.
- Identify and represent numbers using objects and pictorial representations.

Addition

- To read, write and interpret mathematical statements using addition (+) and equals (=).
- Adding numbers using concrete objects.
- Adding two one-digit numbers to find a total amount.

Geometry- 2D shapes

- Recognise and name common 2D shapes.
- Identify circles, triangles, squares and oblongs (rectangles).
- Recognise shapes in the environment.

Number - Fractions

- To recognise 1/2 as one of two equal parts.
- To find 1/2 of a shape.

English Poetry

A calligram- shape poem on we Fiction

- -The Weather Monster by Stev Smallman.
- -To write a character description Ron the Weather Monster.
- To orally retell and sequence
- To retell the narrative using s sentences.

Non-Fiction

- -To write a recount.
- -To use key vocabulary.
- To write simple sentences wit spaces
- -Spelling: Autumn 1 Spelling lis
- -Handwriting: A.R. -C.U.F.S.
 -Guided Reading: daily session reading skills.
- Phonics: daily sessions teachi
 Cross Curricular Links The We

Music

- -To learn and perform a new s
- To listen with intent.
- -To perform a song.
- To practice and refine a song.

Please check our website:

https://www.enfieldheig htsacademy.org.uk/

Art - Painting

- To mix primary colours to make secondary colours.
- To add white and black to make tone and tint.

PE

Outdoor- Athletics

To take part in obstacles.

Indoor- Dance

-To copy & explore movements.

Assessment

- Teacher Assessment Framework (TAP) Years 1, 3, 4, 5
- Teacher Assessment Profile (TAF) Years 2 and 6
- Will be given at the end of the session
- Expectations for your child for the academic year
- We will assess every half term and communicate with parents/carers regarding progress

Trips

• Trip to the park as part of our 'What's the weather?' learning journey for Autumn 1.

Home learning

- Google Classroom
- Reading
- Timetable practice –Timetable Rockstars (log ins)

Concerns/Communication/Pathway

- Pass any information that could be relevant for the day (office/member of staff at the gate, teacher)
- Address class team first; request appointment
- Speak to Mrs Salik (Year 1,2, 3 Teaching and Learning Lead)
- Request a meeting with DHT Mr Venn (contact office)
- If you are still concerned and situation has not been resolved, request an appointment with HT Mrs Powrie
- SEN concerns-Mrs Radmore and Ms Monaghan

How to help your child at home

- Practise sounds every day (sound mat will be sent home to support).
- Read with your child for 15 minutes a day.
- Google classroom.
- Practise counting in 2s, 5s and 10s e.g. when going up/down stairs, in the car etc.
- Practise holding a pencil correctly and letter formation e.g. by getting children to write their names on lined paper.

Thank you

Any Questions?

